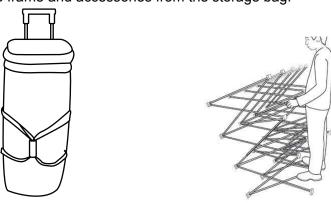
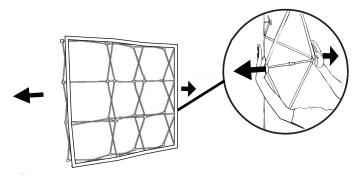
Backwall Instructions

1. Unpack the frame and accessories from the storage bag.

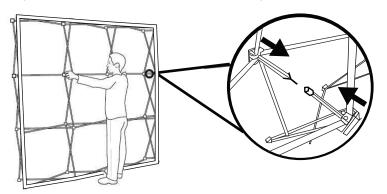


Have two people pull gently outward and open on either side of the frame.

IMPORTANT: Using too much force to open the backwall can break the frame.



Once the frame has expanded fully push the two sides of an hook on each cross section so that you can hook the frame secured firmly in place.



4. Repeat steps 1-3 to assemble the second half of the backwall. Attach the graphic print to the velcro frame.

